# S-200 BEAUTIFULLY ENGINEERED ALUMINIUM DOORS



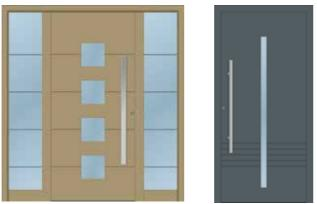






The S-200 Series, Spitfire's mid-range of beautiful designer entrance doors, represents one of the most comprehensive ranges of aluminium residential doors in the world.

For over ten years now, these incredibly secure, stylish, contemporary designer doors have established an unrivalled reputation with the most discerning customers across Europe and also in the very hot and challenging climates of Africa and far east Asia.



These beautiful designer entrance doors also seamlessly fuse outstanding aesthetic appeal with state-of-the-art engineering, being meticulously constructed from carefully bespoke designed aluminium sections combined with Winkhaus German engineered precision locking systems – from a standard 3-bolt hooklock right up to 17 locking bolts.

A sleek black thermally-broken aluminium low threshold comes as standard and a 15mm threshold packer is an option if more clearance is required at floor level. While all door models incorporating glass feature triple glazing with laminated safety glass, and as standard, the inside door face is plain without decoration. Side and toplights are double glazed, also with safety glass.

Together, this provides you with the perfect synthesis of beauty, technology, security, insulation, durability and exclusivity.

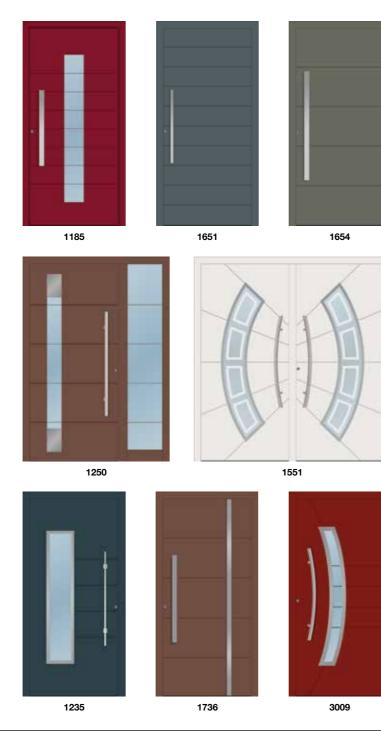
# ENTER THE EXCLUSIVE WORLD OF SPITFIRE DOORS

Spitfire Doors was originally established in response to the increasing demand for exclusive, secure, beautifully engineered doors and currently offers the widest range of high-end residential entrance doors in Europe, with over 600 different door styles to choose from and quality designed to last a lifetime.

All designs are exclusive to Spitfire and, in conjunction with our authorised Design Partners, we offer comprehensive survey and installation coverage right across the UK and Ireland.

# EXTRAORDINARY **AND UTTERLY** EXTRAORDINARY

We have showcased the S-200 Series of beautiful designs here. We are confident that these designs will provide you with the flexibility you require along with extraordinary levels of quality and remarkable aesthetics. Alternatively, if you're looking for a door that's even more out of the ordinary, we can also create a bespoke door that's uniquely yours.



## SIMPLE. COMPLEX. LINEAR OR CURVED

With Spitfire, of course, you have the option of buying the exact door that you have seen in one of our Design and Installation Partners' showrooms or you have the freedom to design your own door.

Not only that but current trends are also accommodated since our beautiful S-200 Series aluminium doors can be made on an imposing scale, up to 1150mm in width and a impressive 2400mm in height, plus toplights and sidelights!

In fact, with such an enormous range to choose from, including doors with sidelights, toplights, double doors and French doors, it's fair to say that there's a Spitfire S-200 door to suit every kind of property, whatever your personal style and taste in décor.


## IMPECCABLE STYLE. **IMPREGNABLE** SECURITY

A casual glance at a Spitfire S-200 door reveals its beauty. And yet the real beauty of a Spitfire door can be found in its engineering. Each S-200 door sash features discreet mechanical fixings to prevent distortion in hot and cold climates, and subtle micro-adjustment devices in the head and base of the door.

Our door is a substantial 75mm thick with no less than three layers of security glass making it hardly surprising that every S-200 door conforms to RC2 levels of exceptional security and weathering, specified by the IFT Rosenheim Test Institute in Germany.

### DIGITAL PEEPHOLE





1160




1160






1310



1300



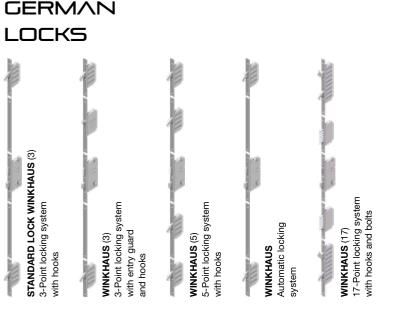
1360



1361



1362







## LOWER U-VALUES, LOWER ENERGY BILLS

Just to get a little technical for a moment, U-values are used to measure how effective building products are in preventing heat being lost from inside a building.

In a nutshell, the lower the U-value of a door, the more slowly heat can escape through it, which means the door provides better insulation so that less energy, and therefore of course less money, is needed to heat your home. And Spitfire S-200 Series aluminium doors easily outperform composite doors with U-values as low as 0.9 W/m2K (trust us, that's pretty low!)

Which means, to sum up, that these doors will both look great and keep you safe, reducing your domestic running costs and protecting the environment both inside and outside your beautiful new front door.





1541





#### INTERNAL HANDLE



## BRUSHED STEEL EXTERNAL HANDLES




#### DOOR CLOSER - OPTION










1435









1450




## SPARKLE AND SPEC

As the ultimate touch of luxury for your new S-200 door, we're now adding a little sparkle. With Swarovski® crystals.

To give your front door that extra touch of individuality we can subtly incorporate stunning Swarovski® gems inside your door's glass panel.


For over 120 years, Swarovski® crystals have been adding a touch of bling to everything from jewellery all the way through to... well... front doors!

So make your grand entrance grander still. After all, it's a Spitfire door so, as they say, it's worth it!










1250

#### CROSS SECTION

68mm outerframe depth 64mm sash panel depth 75mm overall door depth Minimum door width 960mm Maximum door width 1150mm Minimum door height 1920mm Maximum door height 2400mm




#### SWATCHES - OUR STANDARD FINISHES



#### ENDURING BEAUTY

Each S-200 Series door comes with an extremely resilient powder coated paint finish to guarantee colour stability, weather resistance and low maintenance, plus triple seals helping to keep the very worst of our climate's vagaries at bay.


There's a choice of hundreds of RAL colours, in gloss, matt, metallic, dual coloured, or multi-coloured, along with 10 wood effects and many textured finishes.







1480



1140

1360

## DECISIONS, DECISIONS

In addition to the myriad of options available in terms of style, finish and security, the S-200 Series also comes with a choice of glass and handles, so it's fair to say that there really is a Spitfire S-200 front door to suit every property.

Not only that but, when you order an entrance door from Spitfire, we explain all these options to you. And, whatever options you choose, we deliver your door ready fitted with your chosen extras in the finish of your choice.





1425






1470



1121





1106



1155



1240

# OUR SHOWROOM PARTNERS. SELECTED AND AUTHORISED BY SPITFIRE

You'll be in good hands with our Design Partners. Because Spitfire Doors has appointed a national network of over 30 authorised Design and Installation Partners, many with showrooms, so you can get up close and personal with the Spitfire range for yourself. Our Partners can discuss your requirements, measure up your property and install your beautiful new front door without fuss or mess.



Contact the Spitfire team and we'll put you in touch with your nearest Spitfire Partner.

Spitfire Doors, Dogrose Hangar, Unit 1, Queens Avenue, Macclesfield, SK10 2BN.

#### 01625 412 570

175 0

sales@spitfiredoors.co.uk

spitfiredoors.co.uk

Your local Design Partner:



Spitfire Doors Limited reserves the right to change specification without notice and all colours in this brochure are representative only.



MAKE A GRAND ENTRANCE